

# Series 8, Built-in fully automatic coffee machine, Stainless steel CTL636ES6



### Included accessories

1 x assembly screws, 1 x scoop, 1 x test strip, 1 x milk container (insulated), 1 x connection hose for milk frother, 1 x milk pipe

Optional accessories

TCZ7003 : Accessories small appliances

## The built-in coffee center with Home Connect: offers unparalleled variety with highest comfort.

- Intelligent Heater inside: The sensoFlow System guarantees maximum espresso indulgence every time, thanks to its ideal, constant brewing temperature
- **OneTouch DoubleCup:** Any coffee or milk speciality at the touch of a button even two cups at the same time
- AromaDouble Shot: Extra-strong coffee with less bitterness thanks to two grinding and brewing processes
- CeramDrive: High-quality grinder made of wear-resistant ceramic
- Intelligent Heater inside: Perfect brewing temperature and full aroma with the SensoFlow System

### **Technical Data**

Built-in / Free-standing : Built-in Frothing nozzle : No Display : No Water protection system : no Dimensions : 455 x 594 x 375 mm Dimensions of the packed product (HxWxD) : 540 x 478 x 670 mm Hot water spout : No Standby function : Yes Simultaneous preparation of 2 cups : Yes Included accessories : 1 x assembly screws, 1 x scoop, 1 x test strip, 1 x milk container (insulated), 1 x connection hose for milk frother, 1 x milk pipe Optional accessories : TCZ7003, TCZ8001A, TCZ8002A, TCZ8004A, TCZ8009N, Y988081012, Y988081300 Fuse protection : 10 A Voltage : 220-240 V Frequency : 50/60 Hz Plug type : Gardy plug w/ earthing Product group : Built-in coffee machine Brand : Bosch Product name/family : Built-in coffee machine Product name / Commercial code : CTL636ES6 Main colour of product : Stainless steel Typology : Fully automatic Length electrical supply cord : 170.0 cm Maximum height for installation : 449 mm Dimensions : 455 x 594 x 375 mm Dimensions of the packed product (HxWxD) : 540 x 478 x 670 mm Net weight : 43.000 lbs Net weight : 19.7 kg Gross weight : 49.000 lbs Gross weight : 22.3 kg Capacity water container : 2.4 l Included accessories : 1 x assembly screws, 1 x scoop, 1 x test strip, 1 x milk container (insulated), 1 x connection hose for milk frother, 1 x milk pipe





## Series 8, Built-in fully automatic coffee machine, Stainless steel CTL636ES6

# The built-in coffee center with Home Connect: offers unparalleled variety with highest comfort.

### Flavour

- Innovative heating system "senso flow system"
- One-touch function for milk drinks
- AromaDouble Shot Extra strong coffee without compromise in aroma
- Beverage temperature adjustable individually: 3 coffee temperature levels., Hot water: 4 grades
- optional Brita water filter: Improves the coffee's taste and prolongs the appliance's life

## Convenience

- TFT display with interactive menu
- **-** 20-250 ml
- Coffee outlet is height-adjustable: Even 15cm high Latte Macchiato glasses fit underneath
- Cappuccino: Prepare two cups simultaneously for all coffee and milk specialities
- Removable 2.4 litre water tank
- early warning when bean container or water tank are close to empty
- Flexible milk solution: Decide for yourself if you prefer connecting the yes milk container or using any other container, e.g. a milk carton
- Short user manual always at hand inside appliance

## Performance

- High-value ceramic grinding unit "silent ceram drive"
- yes: The grinding unit automatically adjusts to bean variety
- One-touch coffee milk specialities that specially creates finepored milk froth thanks to an innovative milk frother
- Yes Yes separately available
- Reduced heating-up time: fastest first cup!
- Water pump with 19 bar pressure
- Separate container for pre-grounded coffee
- 15.000 cup warranty: Consistently high appliance quality from the first cup to the 15,000th (valid for non-commercial use within 24 months)
- Discover the new way of controlling home appliances: by app. The Home Connect app allows you to access the appliance

from anywhere - at home using WiFi, when away from home using the mobile phone network.

- Remote start: Select and configure beverages in the app, then remotely start the beverage preparation
- CoffeePlaylist: Enter multiple beverage wishes in the app at once, e.g. for visitors; the appliance will then prepare them one after another
- CoffeeWorld: 17 additional international coffee specialties are available in the app - from Australian Flat White to Vienna Melange to Colombian Cortado
- Coffee recipes: The app offers a variety of recipes involving coffee, which can be transferred to the appliance or a Home Connect capable oven - from Espresso Crème brûlée to saddle of venison with coffee crunches
- Coffee know-how: The app includes interesting knowledge around the topic coffee, e.g. bean varieties, harvesting methods or roasting techniques
- User manual: A digital user manual is ready to hand at all times in the app
- Customer service: In case of technical problems, the A01 customer service is able to access the appliance virtually if you want so
- Security: Security is of top priority at Home Connect. The Home Connect app has been tested and certified by TÜV IT.
  And the encrypted data transfer via Home Connect protocol protects against unauthorised access.
- The availability of the Home Connect functionality depends on the availability of Home Connect services in your country.
  Home Connect services are not available in every country – for further information please check www.home-connect.com

#### Hygiene

- Removable brewing unit: Easy and hygienic cleaning under running water
- steam blast: Fully-automatic steam cleaning of the milk system is done after every beverage
- All milk nozzle parts are easily removable, separable , easy to clean & dishwasher-proof
- yes: Complete emptying of all pipes after each brewing process
- Automatic quick rinse programme when switched on or off
- Removable drip dish including container for coffee grounds
- Fully automatic descaling & cleaning programme
- Display of remaining cups before Decalcification, Cleaning, Change of water filter

### Miscellaneous

- Containers for water, milk and coffee beans are easily accessible yet hidden behind a door, so the kitchen always looks clean
- Bean container with aroma preserving lid for up to 500grams
- Adjustable grind settings (multilevel)
- Different display languages available
- child-proof lock: key lock preventing unintended brewing cycle
- Wattage: 1600 W

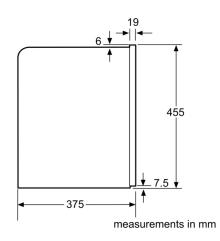


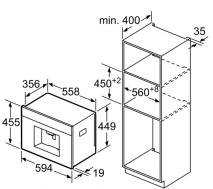
## Accessories

- isolated milk container with aluminium housing (0.7 l volume)
- Included accessories: scoop, test strip, connection hose for milk frother, milk container (insulated), assembly screws
- Separately available accessories: cleaning tablets (TZ60001), descaling tablets (TCZ8002), BRITA Intenza water filter (TCZ7003), care set for fully-automatic espresso makers (TCZ8004), insulated milk container (TCZ8009N)

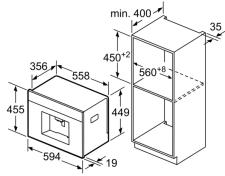


# Series 8, Built-in fully automatic coffee machine, Stainless steel **CTL636ES6**

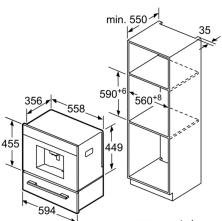




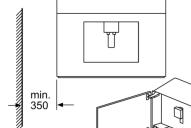
Bean and water containers are removed from the front. Recommended installation height 95-145 cm. measurements in mm



Bean and water containers are removed from the front. Recommended installation height 95-145 cm. me measurements in mm







left corner installation

350

110° If using the 92° hinge limiter (spare part no. 00636455), the minimum distance to the wall is only 100 mm. measure

q

0

measurements in mm